
### Pin the Topping on the Hot Chocolate

#### What You Need:


- · A copy of this resource
- Scissors
- · Glue/double-sided tape
- Sticky tack
- Blindfold (optional)

### **How To Play:**

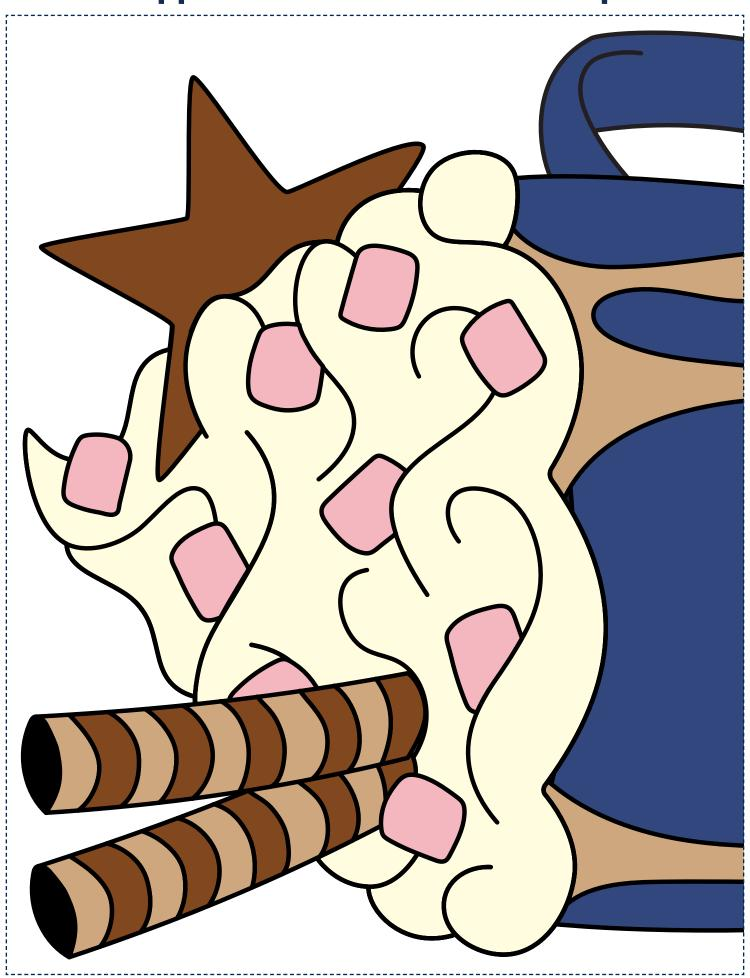
- 1. Prepare your hot chocolate poster by cutting out the hot chocolate on pages 3 and 4. Cut around the dashed line and stick together along the solid line, glueing in the shaded area on page 4.
- 2. Cut out your stars and apply a little sticky tack on the back of each.
- 3. Blindfold the first player and hand them star number 1.
- 4. Spin the player around several times before allowing them to make their attempt.
- 5. Attempt to stick the star as close as you can to the star on the hot chocolate.
- 6. The player with the closest star WINS!!



# Pin the Topping on the Hot Chocolate (page 2)



# Pin the Topping on the Hot Chocolate (page 3)



## Pin the Topping on the Hot Chocolate (page 4)

