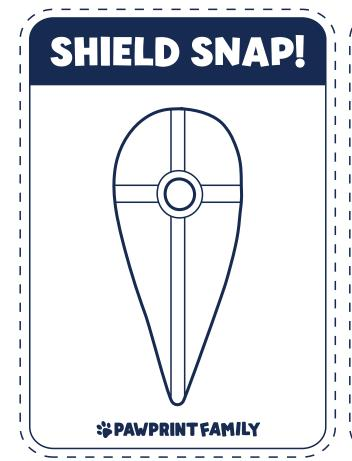
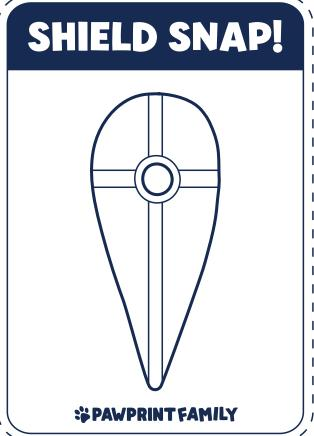
Norman Shield Snap


Print and cut out the snap cards and colour in the shields - when colouring, make sure each shield has an identical matching pair. Print page 4 to draw your own shields on blank cards.

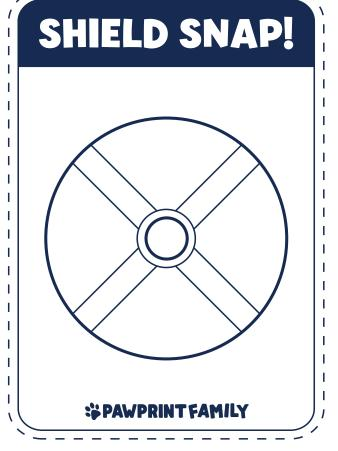




Make sure you colour the matching pairs in the same colours.



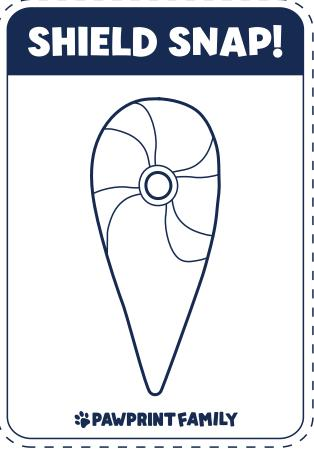






Norman Shield Snap - Page 2

Print and cut out the snap cards and colour in the shields - when colouring, make sure each shield has an identical matching pair. Print page 4 to draw your own shields on blank cards.



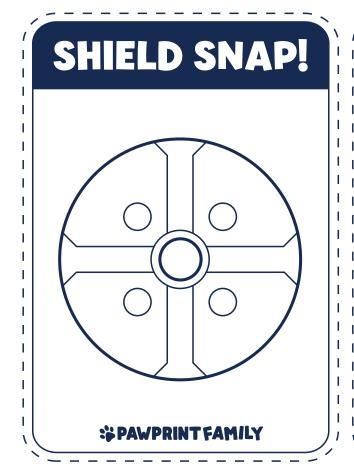


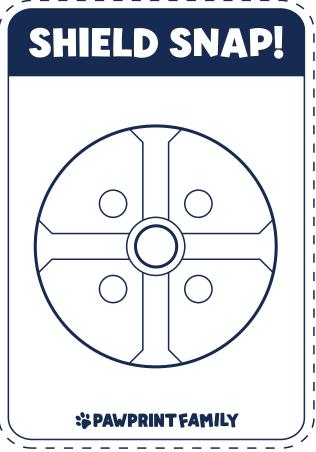


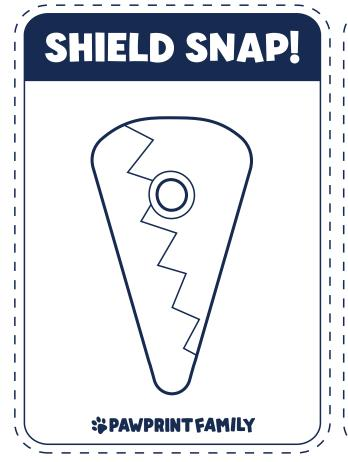


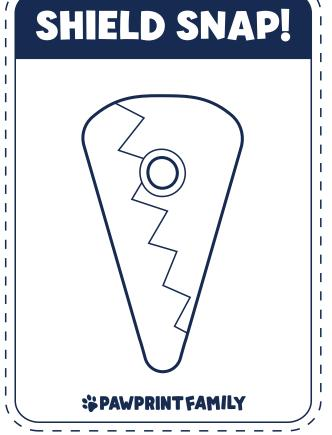
Norman Shield Snap - Page 3

Print and cut out the snap cards and colour in the shields - when colouring, make sure each shield has an identical matching pair. Print page 4 to draw your own shields on blank cards.



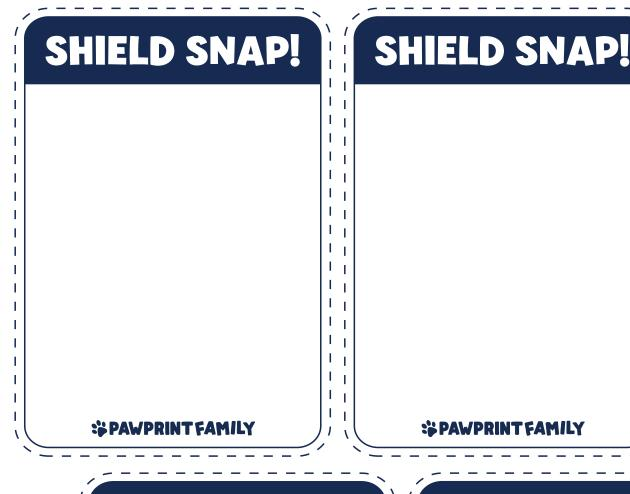






Norman Shield Snap - Page 4

Print this page as many times as you like and draw your own shields to create a decent sized stack of snap cards.



Draw your own shields on these blank cards!



SHIELD SNAP!

PAWPRINT FAMILY

1 j

SHIELD SNAP!

PAWPRINT FAMILY