

Chip Shop Challenge



Chip chip hooray it's time to get tasting!

Brits have been eating chips since the 1800's. Get ready to dive in to the world of the chippy and while away a few hours, time fries when you're having fun!

For even more programme ideas check out our 'Chip Shop' board over on www.Pinterest.com/PawprintFamily

#AdventureForAll

www.PawprintFamily.com

Meet the FAMILY

Hi there! We're Charlotte & Jamie, the husband and wife team behind the Pawprint Family and we believe in #AdventureForAll.

It's our mission to help leaders, teachers and parents save time by providing ideas and opportunities to help them deliver everyday adventure and skills for life. We do this through our family of brands; find out more below and head to the website for your next adventure!



*PAWPRINT BADGES

Pawprint Badges provides thousands of free activity ideas and resources to help leaders, teachers and parents deliver fun and adventure.

Every activity helps you share skills for life and is linked to one of our pawesome embroidered badges. Build your collection and celebrate adventures, new skills and knowledge gained.

PAWPRINT TRAILS

Pawprint Trails are treasure-hunt style walks around locations in the UK. Solve puzzles, track down the answers and explore everything our great country has to offer.

From historical sights to popular culture discover something new or rediscover a love for where you live then collect the badge to remember your adventures!

Whether you're looking for the perfect addition to your next family holiday or a few hours of fun with friends; each trail can be completed in a few hours or extended with our activity suggestions in to a weekend or a week's worth of fun!

*PAWPRINT TALES

Pawprint Tales are fully illustrated stories that can be enjoyed by the whole family. Join Alfie (our fox-red Labrador) on his adventures around the UK – solving puzzles, turning detective and making new friends. With twists and turns, every tale is an opportunity to discover new places, people and history without needing to leave the comfort of your own home.

Enjoy Pawprint Tales alongside your Pawprint Trails or as a standalone adventure!

*PAWPRINT TRUST

Every brand in the Pawprint Family supports the Pawprint Trust with a percentage of profits from every sale providing grants to young people. We're passionate about enabling young people to access life changing adventures.

Share your adventures and join us over on our social channels for even more adventures and a nosy behind the scenes at Pawprint HQ!

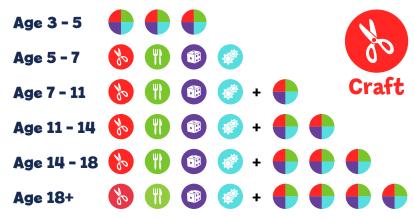




HOW TO: Use Your Challenge Pack



This Challenge Pack has been divided in to 4 sections: Craft, Food, Games and Other. In order to help you provide a balanced and varied programme for your young adventurers we recommend that the following number of activities are completed by each age group:









Games

Food

Leaders, Teachers & Parents

Award yourselves a badge for supporting your young adventurers in their activities!

TOP TIPS

- Adapt activities as necessary to meet your needs.
- Add your own activity ideas or develop them into projects.
- Use what you have; don't buy in lots of new materials/equipment.
- No need to send us evidence, responsible grown-ups decide when the badge has been earned.
- One challenge badge can take as long as you like; from a few hours to days or even a full term!

Terms of Use

By downloading or purchasing this resource you agree to our terms of use as outlined below. As a husband and wife team we work hard to keep all of our resources and activity ideas available free of charge; we can only do this with your help.

Please Do	You May Not
Use this resource with your young adventurers.	Redistribute or sell this resource in any way, shape or form.
Direct people to this resource online by sharing our website links.	Upload this resource to a website for download.
Tell your friends/family/colleagues about us!	Copy or modify any part of this resource to share with others either for free or for sale.
Share photos of you enjoying your adventures with us on social media.	Use any text, graphics, content or fonts without our written permission.

If you are unsure or have any questions about these terms of use please email info@pawprintfamily.com

& Craft





Fold your own chip cone from newspaper.



Make your own role play fish and chips from materials of your choice.

How?

Whether you fancy going mad with modelling clay or getting creative with your crafting supplies, how realistic can you make your dish of the day look? Adapt this activity for younger adventurers with some play dough fun and add more challenge for older adventurers and see what you can disguise as fish and chips to make an illusion meal!



Create your own fish and chip shop menu. Charlotte always asks for cheesy chips in a pitta but what would be on the top of your list?



Design a chip shop logo and come up with your own punny name...No, we're not codding you! Make your shop the plaice to hang out!



Try origami and fold a fish.



Write and create your own newspaper.

Why?

Until the 1980s many fish and chip shops up and down the country served their meals wrapped in newspaper. Later in the decade it was deemed unsafe for the food to come in to contact with the printing ink and the practice was stopped. Some restaurants and chip shops now use a food-safe look-a-like newspaper to recreate the memories and serve up a slice of nostalgia to their customers.



Build a 3D model of a chip shop. As a customer you don't usually see behind the scenes but think about food storage and outside appearance when creating your own shop.



Collage or create a poster advertising a portion of fish and chips and the vitamins and minerals they can provide.



Use an empty oil bottle and recycle it into something useful or decorative.



Use newspaper or your chip papers to do a craft of your choice; check out our Pinterest board for some ideas. Why not create your own recycled paper or a bowl from papier-mâché?



Make a trophy to give to the best chip shop in your area. Why not award it following your own chip hike. You could even make it out of recycled chip papers (see activity above).

(P) Food










Taste test chips from different fish and chip shops in your local area. Rate them using our free resource and decide which one tops your chart!





What?

From curly fries to french fries, crinkle cut and waffles, there are LOADS of different options to choose from! Which style will win your heart and why?



Find out which foods were never rationed during World War II.

Why?

Fish and chips were never rationed during the war. The government of the day thought that this British staple was so important to keeping up the morale of the country they were protected despite the rationing of many other foods.



Try different kinds of oil for frying. Which is healthiest? Remember: hot oil is dangerous. Always work with adult supervision and ensure you have taken necessary safety measures.

Cook up a sweet version of this British favourite. Can you bake an illusion cake, set chocolate or decorate biscuits. Check out our Pinterest board for some inspiration.

Originally it is thought that fried fish was introduced to England by Sephardic Jews from Portugal and Spain, settling in London. Find a traditional recipe and make your own *Pescado Frito*.

Games









How?

Secretly, each player is given a team; either 'fish and chips' or 'salt and vinegar'. On the signal, all players meet with another and complete a 'rock, paper, scissors' style face-off. On the count of three each player does an action and says their team name (fish and chips move their hand like a fish swimming and salt and vinegar shake their hand topping chips with a salt shaker). If both players are from the same team they move on and meet another player to repeat. If players are from opposing teams they then race to be the first to touch the floor, the losing player then swaps sides and becomes part of the winners team. The winning team is the one with the most players at the end of a set amount of time or when all players belong to one team. Repeat for several rounds or best of 3.





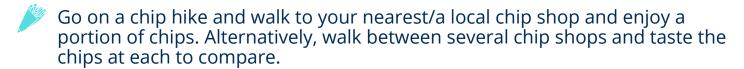
What?

Nowadays, 'loaded' or 'topped' chips are becoming very trendy with toppings like cheese, chili and jalapenos appearing on menus regularly. Can you guess the flavour correctly when tasting blindfolded?

- Have a game of *Duck, Duck, Goose* replacing the words with Fish, Fish and CHIPS!!
- What's in the curry sauce? Can you guess the mystery blended ingredients?
- Like a game of port and starboard, label each side of the room 'fish' and 'chips'. A caller shouts either 'fish' or 'chips' and players run to the correct side of the room with the last player reaching the side being out.
- Flap a fish. Draw and decorate a fish on a sheet of paper. Cut it out and put it on the floor. Use a newspaper to create a breeze and move your fish along. Race against family/friends to the finish line.

Other







- Take a trip on a fishing vessel and see where the cod, haddock and plaice in Britain's chip shops comes from.
- There are around 10,500 specialist fish and chip shops in the UK compared with just 1,200 McDonald's restaurants. Plot your local chip shops and other restaurants on a map and see how the numbers stack up.
- Discover some fish and chip themed world records. Could you beat any of them? Can you visit an award-winning chippy?
- Set up a role play fish and chip shop and have some fun with family and/or friends. What will be on your menu? What will your prices be? Can you use your fish and chip sign created as your Craft challenge?
- Grow your own potatoes. During the World Wars people in Britain were encouraged to grow their own vegetables, especially potatoes in gardens, allotments and even public parks. We wouldn't recommend digging up your local playing field but perhaps you could write to your local council about setting up a community garden if you don't already have one local?
- Read a book which references fish and chips. Charles Dickens wrote in *Oliver Twist*, "Confined as the limits of Field Lane are, it has its barber, its coffee shop, its beer shop, and its fried-fish warehouse."
- Visit your local fish and chip shop and see if you can have a go wrapping a portion of chips yourself.
- Compare the price of shop-bought fish and chips with a portion from the chip shop. How do the prices compare? Does the price of a portion of chips vary locally to you in different chip shops?
- Take part in National Fish & Chip Day, otherwise known as Fryday, championed by the National Edible Oil Distributor's Association (NEODA) and taking place on a Friday in May each year.
- What type of salt has the best vision? Sea salt! Have a go at writing your own fish and chip themed jokes to share with friends and family.

Adventure Complete?

Reward your young adventurers with their Chip Shop Challenge badge to mark their achievements! Head to the website to bag yours, download certificates and discover even more adventures!



Create a Keepsake!

Experienced adventure? Made memories? Then it's time to create a keepsake! Our Pawprint Family camp blankets are the perfect place to sew your badges and look back on them for years to come.



Personalise it!

Got your camp blanket? Then it's time to make it yours! Our alphabet badges are **big, bright and bold...**the perfect addition to your camp blanket, hoodies, bags and more. What will you personalise first?



Even More Rewards!

We're all about added value here at Pawprint Family. In addition to the 1000s of **free activity ideas** and resources you'll find **loyalty stickers** in every order and you can claim Children's University learning hours too!



Subscribe to the **Tribe News** for all the latest adventures direct to your inbox!

