Elmer Character Puppets - Page 1

Re-create or act out the Elmer story by creating your own character puppets with the images on the following pages.




How to make your puppets: 1. Print the pages of this resource

 Print the pages of this resource on paper or card (card will make sturdier puppets).


2. Cut out each character by cutting around the dashed lines.


3. Glue each character onto a lollipop stick/straw.

4. Read the story and act it out with your new Elmer character puppets!



Bring your story to life by using cuddly toys or teddies for the animals in the jungle, alongside your character puppets! Why not use grapes as the berries on the tree too?!






Elmer Character Puppets - Page 2

Re-create or act out the Elmer story by creating your own character puppets with the images on the following pages.





Elmer Character Puppets - Page 3

Re-create or act out the Elmer story by creating your own character puppets with the images on the following pages.



